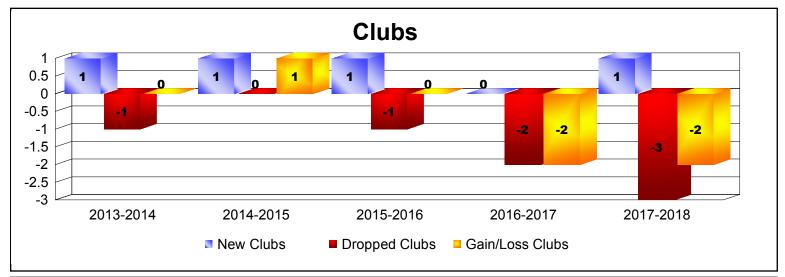
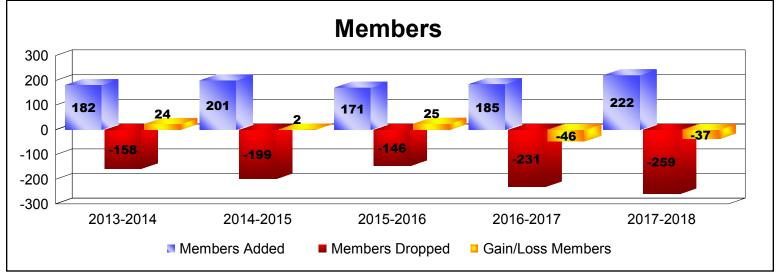
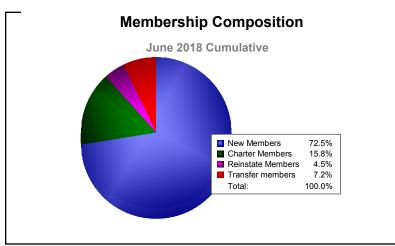
District LD 3

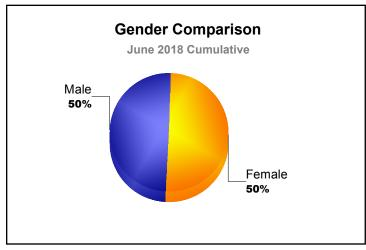
As of June 2018 Cumulative

Year	New Clubs	Dropped Clubs	Gain/ Loss Clubs	New Members	Charter Members	Reinstate Members	Transfer Members	Total Member Added	Total Members Dropped	Gain/ Loss Members
2013-2014	1	-1	0	153	22	5	2	182	-158	24
2014-2015	1	0	1	165	28	5	3	201	-199	2
2015-2016	1	-1	0	145	21	3	2	171	-146	25
2016-2017	0	-2	-2	177	3	3	2	185	-231	-46
2017-2018	1	-3	-2	161	35	10	16	222	-259	-37
Average	1	-1	-1	160	22	5	5	192	-199	-6









MBR0065 Page 1 of 1 8/27/2018 9:21:56AM